

# 7th Generation Intel® Processor Family

**Specification Update** 

Supporting 7th Generation Intel® Core™ Processor Families based on Y/U/H/S-Processor Line, Y/U With iHDCP2.2-Processor Line and Intel® Pentium® Processors and Intel® Celeron® Processor

**March 2017** 

Revision 005

Document Number: 334663-005



You may not use or facilitate the use of this document in connection with any infringement or other legal analysis concerning Intel products described herein. You agree to grant Intel a non-exclusive, royalty-free license to any patent claim thereafter drafted which includes subject matter disclosed herein.

No license (express or implied, by estoppel or otherwise) to any intellectual property rights is granted by this document.

Intel technologies' features and benefits depend on system configuration and may require enabled hardware, software or service activation. Learn more at Intel.com, or from the OEM or retailer.

No computer system can be absolutely secure. Intel does not assume any liability for lost or stolen data or systems or any damages resulting from such losses.

The products described may contain design defects or errors known as errata which may cause the product to deviate from published specifications. Current characterized errata are available on request.

Intel disclaims all express and implied warranties, including without limitation, the implied warranties of merchantability, fitness for a particular purpose, and non-infringement, as well as any warranty arising from course of performance, course of dealing, or usage in trade.

Intel technologies' features and benefits depend on system configuration and may require enabled hardware, software or service activation. Learn more at intel.com, or from the OEM or retailer.

All information provided here is subject to change without notice. Contact your Intel representative to obtain the latest Intel product specifications and roadmaps.

Copies of documents which have an order number and are referenced in this document may be obtained by calling 1-800-548-4725 or visit <a href="https://www.intel.com/design/literature.htm">www.intel.com/design/literature.htm</a>.

Intel, the Intel Core, Pentium, Celeron, and the Intel logo are trademarks of Intel Corporation in the U.S. and/or other countries.

\*Other names and brands may be claimed as the property of others.

Copyright © 2016-2017, Intel Corporation. All Rights Reserved.

#### Revision History



# **Contents**

Revision History	4
Preface	5
Identification Information	7
Summary Tables of Changes	15
Errata	23
Specification Changes	49
Specification Clarifications	50
Documentation Changes	51



# **Revision History**

Revision	Description	Date
001	Initial release	August 2016
002	<ul> <li>Errata</li> <li>— Added errata KBL068-078</li> <li>— Updated erratum KBL062</li> <li>— Fixed erratum KBL063</li> </ul>	November 2016
003	<ul> <li>Added SKUs Y/U w/iHDCP2.2, S/H-Processor lines</li> <li>Added Table 2, S/H-Processor Lines Component Identification</li> <li>Identification Information <ul> <li>Added Table 4, Y-Processor Line With iHDCP2.2</li> <li>Added Table 6, U-Processor Line With iHDCP2.2</li> <li>Added Figure 3, S-Processor Line LGA Top-Side Markings</li> <li>Added Table 7, S-Processor Line</li> <li>Added Figure 4, H-Processor Line BGA Top-Side Markings</li> <li>Added Table 8, H-Processor Line</li> </ul> </li> <li>Errata <ul> <li>Updated Table 13, Errata Summary Table</li> <li>Added errata KBL079-083</li> </ul> </li> </ul>	January 2017
004	Identification Information     Updated Table 4, Y-Processor Line With iHDCP2.2     Errata     Updated Table 13, Errata Summary Table. Added J-1 stepping     Updated KBL080     Added errata KBL084-091	February 2017
005	Errata     — Added errata KBL092-094	March 2017

§



# **Preface**

This document is an update to the specifications contained in the documents listed in the following Affected Documents/Related Documents table. It is a compilation of device and document errata and specification clarifications and changes, and is intended for hardware system manufacturers and for software developers of applications, operating system, and tools.

Information types defined in the Nomenclature section of this document are consolidated into this update document and are no longer published in other documents. This document may also contain information that has not been previously published.

#### **Affected Documents**

Document Title	Document Number/Location
7th Generation Intel® Processor Families for U/Y Platforms Datasheet, Volume 1 of 2	334661
7th Generation Intel® Processor Families for U/Y Platforms Datasheet, Volume 2 of 2	334662

#### **Related Documents**

Document Title	Document Number/Location
AP-485, Intel <sup>®</sup> Processor Identification and the CPUID Instruction	http://www.intel.com /design/processor/ap plnots/241618.htm
Intel® 64 and IA-32 Architectures Software Developer's Manual, Volume 1: Basic Architecture Intel® 64 and IA-32 Architectures Software Developer's Manual, Volume 2A: Instruction Set Reference Manual A-M Intel® 64 and IA-32 Architectures Software Developer's Manual, Volume 2B: Instruction Set Reference Manual N-Z Intel® 64 and IA-32 Architectures Software Developer's Manual, Volume 3A: System Programming Guide Intel® 64 and IA-32 Architectures Software Developer's Manual, Volume 3B: System Programming Guide Intel® 64 and IA-32 Intel Architecture Optimization Reference Manual	http://www.intel.com /products/processor/ manuals/index.htm
Intel® 64 and IA-32 Architectures Software Developer's Manual Documentation Changes	http://www.intel.com /content/www/us/en/ processors/architectur es-software- developer- manuals.html
ACPI Specifications	www.acpi.info



#### **Nomenclature**

**Errata** are design defects or errors. Errata may cause the processor's behavior to deviate from published specifications. Hardware and software designed to be used with any given stepping must assume that all errata documented for that stepping are present on all devices.

**Specification Changes** are modifications to the current published specifications. These changes will be incorporated in the next release of the specifications.

**Specification Clarifications** describe a specification in greater detail or further highlight a specification's impact to a complex design situation. These clarifications will be incorporated in the next release of the specifications.

**Documentation Changes** include typos, errors, or omissions from the current published specifications. These changes will be incorporated in the next release of the specifications.

**Note:** Errata remain in the specification update throughout the product's lifecycle, or until a particular stepping is no longer commercially available. Under these circumstances, errata removed from the specification update are archived and available upon request. Specification changes, specification clarifications, and documentation changes are removed from the specification update when the appropriate changes are made to the appropriate product specification or user documentation (datasheets, manuals, etc.).





### Identification Information

#### **Component Identification via Programming Interface**

The processor stepping can be identified by the following register contents:

#### Table 1. Y/U-Processor Lines Component Identification

Reserved	Extended Family	Extended Model	Reserved	Processor Type	Family Code	Model Number	Stepping ID
31:28	27:20	19:16	15:14	13:12	11:8	7:4	3:0
	000000b	1000b		00b	0110b	1110b	xxxxb

#### Table 2. S/H-Processor Lines Component Identification

Reserved	Extended Family	Extended Model	Reserved	Processor Type	Family Code	Model Number	Stepping ID
31:28	27:20	19:16	15:14	13:12	11:8	7:4	3:0
	000000b	1001b		00b	0110b	1110b	xxxxb

#### Notes:

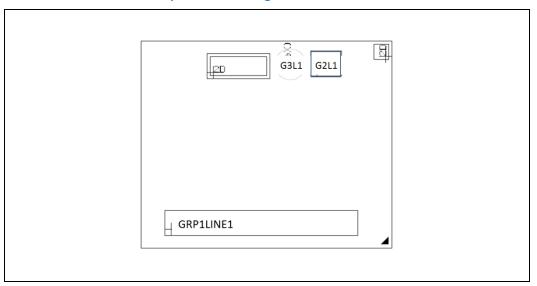
- The Extended Family, Bits [27:20] are used in conjunction with the Family Code, specified in Bits[11:8], to indicate whether the processor belongs to the Intel386<sup>™</sup>, Intel486<sup>™</sup>, Pentium<sup>®</sup>, Pentium 4, or Intel<sup>®</sup> Core<sup>™</sup> processor family.
- 2. The Extended Model, Bits [19:16] in conjunction with the Model Number, specified in Bits [7:4], are used to identify the model of the processor within the processor's family.
- 3. The Family Code corresponds to Bits [11:8] of the EDX register after RESET, Bits [11:8] of the EAX register after the CPUID instruction is executed with a 1 in the EAX register, and the generation field of the Device ID register accessible through Boundary Scan.
- 4. The Model Number corresponds to Bits [7:4] of the EDX register after RESET, Bits [7:4] of the EAX register after the CPUID instruction is executed with a 1 in the EAX register, and the model field of the Device ID register accessible through Boundary Scan.
- 5. The Stepping ID in Bits [3:0] indicates the revision number of that model. See Table 1 for the processor stepping ID number in the CPUID information.
- 6. Please refer to Kaby Lake Processor BIOS Writers Guide for additional information. When EAX is initialized to a value of '1', the CPUID instruction returns the Extended Family, Extended Model, Processor Type, Family Code, Model Number and Stepping ID value in the EAX register. Note that the EDX processor signature value after reset is equivalent to the processor signature output value in the EAX register.

Cache and TLB descriptor parameters are provided in the EAX, EBX, ECX and EDX registers after the CPUID instruction is executed with a 2 in the EAX register.



## **Component Marking Information**

Figure 1. Y-Processor Line BGA Top-Side Markings



Pin Count: 1515 Package Size: 20 mm x 16.5 mm

#### **Production (SSPEC):**

GRP1LINE1: FPOxxxxxSSPEC GRP2LINE1 (G2L1): Intel logo GRP3LINE1 (G3L1): {eX}

#### **Identification Information**



#### Table 3. Y -Processor Line

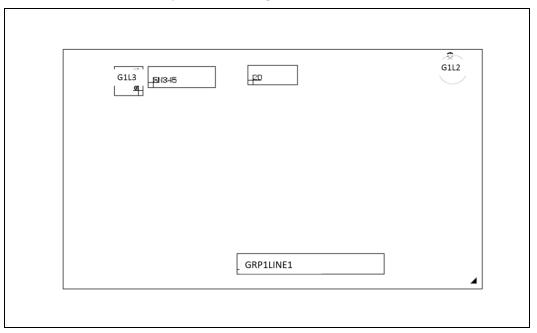
S-Spec #	Processor Number	Step- ping	Cache Size	Func- tional Core	Processor Graphics Cores	Processor Graphics Freq.	Processor Graphics Maximum Dynamic Freq.	LPDDR3 Mem. (MT/s)	Core Freq.	Turbo 1 Core Freq. Rate	Thermal Design Power	Slot / Socket Type
R2ZT	17-7Y75	H-0	4 MB	2	2	0.3 GHz	1.05 GHz	1866	1.3 GHz	3.6 GHz	4.5 W	BGA1515
R2ZX	I5-7Y54	H-0	4 MB	2	2	0.3 GHz	0.95 GHz	1866	1.2 GHz	3.2 GHz	4.5 W	BGA1515
R2ZY	M3-7Y30	H-0	4 MB	2	2	0.3 GHz	0.9 GHz	1866	1 GHz	2.6 GHz	4.5 W	BGA1515

#### Table 4. Y-Processor Line With iHDCP2.2

S-Spec #	Processor Number	Step- ping	Cache Size	Func- tional Core	Processor Graphics Cores	Processor Graphics Freq.	Processor Graphics Maximum Dynamic Freq.	LPDDR3 Mem. (MT/s)	Core Freq.	Turbo 1 Core Freq. Rate	Thermal Design Power	Slot / Socket Type
R33X	I7-7Y75	H-0	4 MB	2	2	0.3 GHz	1.05 GHz	1866	1.3 GHz	3.6 GHz	4.5 W	BGA1515
R33Y	I5-7Y57	H-0	4 MB	2	2	0.3 GHz	0.95 GHz	1866	1.2 GHz	3.3 GHz	4.5 W	BGA1515
R345	I5-7Y54	H-0	4 MB	2	2	0.3 GHz	0.95 GHz	1866	1.2 GHz	3.2 GHz	4.5 W	BGA1515
R346	M3-7Y32	H-0	4 MB	2	2	0.3 GHz	0.9 GHz	1866	1.1 GHz	3 GHz	4.5 W	BGA1515
R347	M3-7Y30	H-0	4 MB	2	2	0.3 GHz	0.9 GHz	1866	1 GHz	2.6 GHz	4.5 W	BGA1515
R34B	Pentium 4410Y	H-0	2 MB	2	2	0.3 GHz	0.85 GHz	1866	1.5 GHz	1.5 GHz	6 W	BGA1515
R34E	Celeron 3965Y	H-0	2 MB	2	2	0.3 GHz	0.85 GHz	1866	1.3 GHz	1.3 GHz	6 W	BGA1515



Figure 2. U-Processor Line BGA Top-Side Markings



Pin Count: 1356 Package Size: 42 mm x 24 mm

#### **Production (SSPEC):**

GRP1LINE1: FPOxxxxxSSPEC

GRP2LINE1 (G2L1): {eX}
GRP3LINE1 (G3L1): Intel logo

Table 5. U -Processor Line

S-Spec #	Processor Number	Step- ping	Cache Size	Func- tional Core	Processor Graphics Cores	Processor Graphics Freq.	Processor Graphics Maximum Dynamic Freq.	DDR3L Mem. (MT/s)	LPDDR3 Mem. (MT/s)	DDR4 Mem. (MT/s)	Core Freq.	Turbo 1 Core Freq. Rate	Thermal Design Power	Slot / Socket Type
R2ZU	15- 7200U	H-0	3 MB	2	2	0.3 GHz	1 GHz	1600	1866	2133	2.5 GHz	3.1 GHz	15 W	BGA1356
R2ZV	17- 7500U	H-0	4 MB	2	2	0.3 GHz	1.05 GHz	1600	1866	2133	2.7 GHz	3.5 GHz	15 W	BGA1356
R2ZW	I3- 7100U	H-0	3 MB	2	2	0.3 GHz	1 GHz	1600	1866	2133	2.4 GHz	2.4 GHz	15 W	BGA1356

#### **Identification Information**

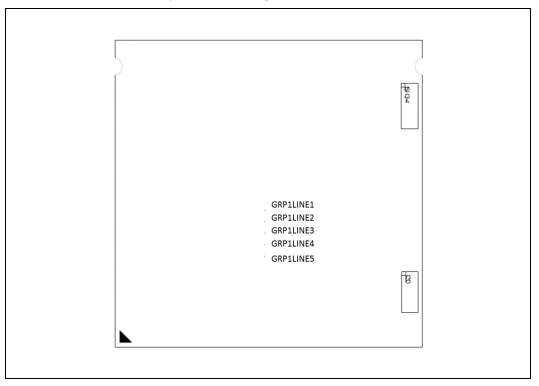


#### Table 6. U-Processor Line With iHDCP2.2

S-Spec #	Processor Number	Step- ping	Cache Size	Func- tional Core	Processor Graphics Cores	Processor Graphics Freq.	Processor Graphics Maximum Dynamic Freq.	DDR3L Mem. (MT/s)	LPDDR3 Mem. (MT/s)	DDR4 Mem. (MT/s)	Core Freq.	Turbo 1 Core Freq. Rate	Thermal Design Power	Slot / Socket Type
R33Z	17-7600U	H-0	4 MB	2	2	0.3 GHz	1.15 GHz	1600	1866	2133	2.8 GHz	3.9 GHz	15 W	BGA1356
R340	15-7300U	H-0	3 MB	2	2	0.3 GHz	1.1 GHz	1600	1866	2133	2.6 GHz	3.5 GHz	15 W	BGA1356
R341	17-7500U	H-0	4 MB	2	2	0.3 GHz	1.05 GHz	1600	1866	2133	2.7 GHz	3.5 GHz	15 W	BGA1356
R342	15-7200U	H-0	3 MB	2	2	0.3 GHz	1 GHz	1600	1866	2133	2.5 GHz	3.1 GHz	15 W	BGA1356
R343	I3-7100U	H-0	3 MB	2	2	0.3 GHz	1 GHz	1600	1866	2133	2.4 GHz	2.4 GHz	15 W	BGA1356
R348	Pentium 4415U	H-0	2 MB	2	1	0.3 GHz	0.95 GHz	1600	1866	2133	2.3 GHz	2.3 GHz	15 W	BGA1356
R349	Celeron 3865U	H-0	2 MB	2	1	0.3 GHz	0.9 GHz	1600	1866	2133	1.8 GHz	1.8 GHz	15 W	BGA1356
R34A	Celeron 3965U	H-0	2 MB	2	1	0.3 GHz	0.9 GHz	1600	1866	2133	2.2 GHz	2.2 GHz	15 W	BGA1356
R360	I5-7287U	J-1	4 MB	2	3	0.3 GHz	1.1 GHz	1600	1866	2133	3.3 GHz	3.7 GHz	28 W	BGA1356
R361	I3-7167U	J-1	3 MB	2	3	0.3 GHz	1 GHz	1600	1866	2133	2.8 GHz	2.8 GHz	28 W	BGA1356
R362	I5-7267U	J-1	4 MB	2	3	0.3 GHz	1.05 GHz	1600	1866	2133	3.1 GHz	3.5 GHz	28 W	BGA1356
R363	15-7260U	J-1	4 MB	2	3	0.3 GHz	0.95 GHz	1600	1866	2133	2.2 GHz	3.4 GHz	15 W	BGA1356
R365	15-7360U	J-1	4 MB	2	3	0.3 GHz	1 GHz	1600	1866	2133	2.3 GHz	3.6 GHz	15 W	BGA1356
R366	17-7560U	J-1	4 MB	2	3	0.3 GHz	1.05 GHz	1600	1866	2133	2.4 GHz	3.8 GHz	15 W	BGA1356
R367	17-7567U	J-1	4 MB	2	3	0.3 GHz	1.15 GHz	1600	1866	2133	3.5 GHz	4 GHz	28 W	BGA1356
R368	17-7660U	J-1	4 MB	2	3	0.3 GHz	1.1 GHz	1600	1866	2133	2.5 GHz	4 GHz	15 W	BGA1356



Figure 3. S-Processor Line LGA Top-Side Markings



Pin Count: 1151 Package Size: 37.5 mm x 37.5 mm

#### **Production (SSPEC):**

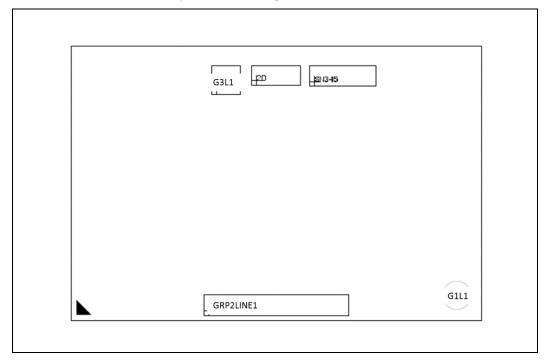
GRP1LINE1: Intel logo
GRP1LINE2: BRAND
GRP1LINE3: PROC#
GRP1LINE4: SSPEC SPEED
GRP1LINE5: {FPO} {eX}



Table 7. S-Processor Line

S-Spec #	Processor Number	Step- ping	Cache Size	Func- tional Core	Processor Graphics Cores	Processor Graphics Freq.	Processor Graphics Maximum Dynamic Freq.	DDR4 Mem. (MT/s)	DDR3L Mem. (MT/s)	Core Freq.	Turbo 1 Core Freq. Rate	Thermal Design Power	Slot / Socket Type
R32V	15-7600K	B-0	6 MB	4	2	0.35 GHz	1.15 GHz	2400	1600	3.8 GHz	4.2 GHz	91 W	LGA1151
R32W	15-7400	B-0	6 MB	4	2	0.35 GHz	1 GHz	2400	1600	3 GHz	3.5 GHz	65 W	LGA1151
R332	I5-7400T	B-0	6 MB	4	2	0.35 GHz	1 GHz	2400	1600	2.4 GHz	3 GHz	35 W	LGA1151
R334	15-7600	B-0	6 MB	4	2	0.35 GHz	1.15 GHz	2400	1600	3.5 GHz	4.1 GHz	65 W	LGA1151
R335	15-7500	B-0	6 MB	4	2	0.35 GHz	1.1 GHz	2400	1600	3.4 GHz	3.8 GHz	65 W	LGA1151
R336	15-7600T	B-0	6 MB	4	2	0.35 GHz	1.1 GHz	2400	1600	2.8 GHz	3.7 GHz	35 W	LGA1151
R337	15-7500T	B-0	6 MB	4	2	0.35 GHz	1.1 GHz	2400	1600	2.7 GHz	3.3 GHz	35 W	LGA1151
R338	17-7700	B-0	8 MB	4	2	0.35 GHz	1.15 GHz	2400	1600	3.6 GHz	4.2 GHz	65 W	LGA1151
R339	17-7700T	B-0	8 MB	4	2	0.35 GHz	1.15 GHz	2400	1600	2.9 GHz	3.8 GHz	35 W	LGA1151
R33A	17-7700K	B-0	8 MB	4	2	0.35 GHz	1.15 GHz	2400	1600	4.2 GHz	4.5 GHz	91 W	LGA1151

Figure 4. H-Processor Line BGA Top-Side Markings



#### Identification Information



Pin Count: 1440 Package Size: 42 mm x 28 mm

**Production (SSPEC):** 

GRP1LINE1 (G1L1): {eX}

GRP2LINE1: FPOxxxxxSSPEC GRP3LINE1 (G3L1): Intel logo

#### Table 8. H-Processor Line

S-Spec #	Processor Number	Step- ping	Cache Size	Func tional Core	Processor Graphics Cores	Processor Graphics Freq.	Processor Graphics Maximum Dynamic Freq.(GHz)	DDR4 Mem. (MT/s)	LPDDR3 Mem. (MT/s)	Core Freq.	Turbo 1 Core Freq. Rate	Thermal Design Power	Slot / Socket Type
R32H	E3-1535MV6	B-0	8 MB	4	2	0.35 GHz	1.1 GHz	2400	2133	3.1 GHz	4.2 GHz	45 W	BGA1440
R32K	E3-1505MV6	B-0	8 MB	4	2	0.35 GHz	1.1 GHz	2400	2133	3 GHz	4 GHz	45 W	BGA1440
R32L	17-7920HQ	B-0	8 MB	4	2	0.35 GHz	1.1 GHz	2400	2133	3.1 GHz	4.1 GHz	45 W	BGA1440
R32N	17-7820HQ	B-0	8 MB	4	2	0.35 GHz	1.1 GHz	2400	2133	2.9 GHz	3.9 GHz	45 W	BGA1440
R32P	17-7820HK	B-0	8 MB	4	2	0.35 GHz	1.1 GHz	2400	2133	2.9 GHz	3.9 GHz	45 W	BGA1440
R32Q	17-7700HQ	B-0	6 MB	4	2	0.35 GHz	1.1 GHz	2400	2133	2.8 GHz	3.8 GHz	45 W	BGA1440
R32R	I5-7440HQ	B-0	6 MB	4	2	0.35 GHz	1 GHz	2400	2133	2.8 GHz	3.8 GHz	45 W	BGA1440
R32S	I5-7300HQ	B-0	6 MB	4	2	0.35 GHz	1 GHz	2400	2133	2.5 GHz	3.5 GHz	45 W	BGA1440
R32T	I3-7100H	B-0	3 MB	2	2	0.35 GHz	0.95 GHz	2400	2133	3 GHz	3 GHz	35 W	BGA1440





The following table indicates the Specification Changes, Errata, Specification Clarifications or Documentation Changes, which apply to the listed processor stepping. Intel intends to fix some of the errata in a future stepping of the component, and to account for the other outstanding issues through documentation or Specification Changes as noted. This table uses the following notations:

#### **Codes Used in Summary Table**

#### **Stepping**

X: Erratum, Specification Change or Clarification that applies

to this stepping.

(No mark) or (Blank Box): This erratum is fixed in listed stepping or specification

change does not apply to listed stepping.

**Status** 

Doc: Document change or update that will be implemented.

Plan Fix: This erratum may be fixed in a future stepping of the

product.

Fixed: This erratum has been previously fixed.

No Fix: There are no plans to fix this erratum.



# **Errata Summary Table**

**Table 13. Errata Summary Table** 

			Processo	or Line / S	Stepping				
Erratum	ı	KBL-Y		KBL-U		KBL-H	KBL-S	Status	Title
ID	H-0	H-0 iHDCP2.2	H-0	H-0 iHDCP 2.2	J-1 (23e)	B-0	B-0		Title
KBL001	Х	Х	Х	х	х	Х	Х	No Fix	Reported Memory Type May Not Be Used to Access the VMCS and Referenced Data Structures
KBL002	Х	Х	Х	х	х	Х	Х	No Fix	Instruction Fetch May Cause Machine Check if Page Size and Memory Type Was Changed Without Invalidation
KBL003	x	х	Х	х	х	X	X	No Fix	Execution of VAESIMC or VAESKEYGENASSIST With An Illegal Value for VEX.vvvv May Produce a #NM Exception
KBL004	Х	Х	Х	Х	х	Х	Х	No Fix	The Corrected Error Count Overflow Bit in IA32_ MCO_STATUS is Not Updated When The UC Bit is Set
KBL005	Х	Х	X	X	X	х	х	No Fix	VM Exit May Set IA32_EFER.NXE When IA32_MISC_ENABLE Bit 34 is Set to 1
KBL006	Х	x	х	×	х	х	Х	No Fix	SMRAM State-Save Area Above the 4GB Boundary May Cause Unpredictable System Behavior
KBL007	Х	Х	Х	Х	Х	Х	Х	No Fix	x87 FPU Exception (#MF) May be Signaled Earlier Than Expected
KBL008	Х	х	Х	х	х	Х	Х	No Fix	Incorrect FROM_IP Value For an RTM Abort in BTM or BTS May be Observed
KBL009	x	х	Х	х	Х	Х	Х	No Fix	DR6 Register May Contain an Incorrect Value When a MOV to SS or POP SS Instruction is Followed by an XBEGIN Instruction
KBL010	Х	Х	Х	Х	х	Х	х	No Fix	Opcode Bytes F3 OF BC May Execute As TZCNT Even When TZCNT Not Enumerated by CPUID
KBL011	х	Х	Х	Х	Х	Х	Х	No Fix	#GP on Segment Selector Descriptor that Straddles Canonical Boundary May Not Provide Correct Exception Error Code
KBL012	Х	Х	Х	×	х	Х	Х	No Fix	The SMSW Instruction May Execute Within an Enclave



			Processo	or Line / S	Stepping				
Erratum	-	KBL-Y		KBL-U		KBL-H	KBL-S	Status	Title
ID	H-0	H-0 iHDCP2.2	H-0	H-0 iHDCP 2.2	J-1 (23e)	B-0	B-0	Status	Title
KBL013	Х	х	х	Х	Х	х	х	No Fix	WRMSR to IA32_BIOS_UPDT_TRIG Concurrent With an SMX SENTER/SEXIT May Result in a System Hang
KBL014	Х	Х	×	×	×	X	Х	No Fix	Intel® PT TIP.PGD May Not Have Target IP Payload
KBL015	Х	Х	х	х	Х	х	Х	No Fix	Operand-Size Override Prefix Causes 64-bit Operand Form of MOVBE Instruction to Cause a #UD
KBL016	Х	Х	Х	Х	х	х	Х	No Fix	Execution of FXSAVE or FXRSTOR With the VEX Prefix May Produce a #NM Exception
KBL017	x	х	х	Х	Х	х	х	No Fix	WRMSR May Not Clear The Sticky Count Overflow Bit in The IA32_MCi_STATUS MSRs' Corrected Error Count Field
KBL018	Х	Х	Х	×	х	Х	Х	No Fix	PEBS Eventing IP Field May be Incorrect After Not-Taken Branch
KBL019	Х	×	х	х	х	X	Х	No Fix	Debug Exceptions May Be Lost or Misreported Following WRMSR to IA32_BIOS_UPDT_TRIG
KBL020	Х	x	×	x	х	х	Х	No Fix	Complex Interactions With Internal Graphics May Impact Processor Responsiveness
KBL021	Х	Х	Х	х	Х	х	Х	No Fix	Intel® Processor Trace PSB+ Packets May Contain Unexpected Packets
KBL022	х	х	х	х	Х	х	х	No Fix	Placing an Intel® PT ToPA in Non-WB Memory or Writing It Within a Transactional Region May Lead to System Instability
KBL023	Х	Х	X	×	X	Х	Х	No Fix	VM Entry That Clears TraceEn May Generate a FUP
KBL024	Х	Х	×	Х	х	х	х	No Fix	Performance Monitor Event For Outstanding Offcore Requests And Snoop Requests May be Incorrect
KBL025	Х	Х	Х	×	х	Х	Х	No Fix	ENCLU[EGETKEY] Ignores KEYREQUEST.MISCMASK
KBL026	Х	Х	Х	х	х	х	Х	No Fix	POPCNT Instruction May Take Longer to Execute Than Expected
KBL027	Х	Х	х	х	Х	Х	Х	No Fix	ENCLU[EREPORT] May Cause a #GP When TARGETINFO.MISCSELECT is Non-Zero



			Processo	or Line / S	Stepping				
Erratum	ŀ	(BL-Y		KBL-U		KBL-H	KBL-S	Status	Title
ID	H-0	H-0 iHDCP2.2	H-0	H-0 iHDCP 2.2	J-1 (23e)	B-0	B-0	0.0.0	
KBL028	Х	Х	Х	Х	Х	х	х	No Fix	A VMX Transition Attempting to Load a Non-Existent MSR May Result in a Shutdown
KBL029	Х	Х	Х	х	Х	Х	х	No Fix	Transitions Out of 64-bit Mode May Lead to an Incorrect FDP And FIP
KBL030	Х	Х	Х	х	Х	Х	х	No Fix	Intel® PT FUP May be Dropped After OVF
KBL031	Х	х	×	x	х	х	X	No Fix	ENCLS[ECREATE] Causes #GP if Enclave Base Address is Not Canonical
KBL032	Х	Х	Х	х	Х	Х	х	No Fix	Processor Graphics IOMMU Unit May Report Spurious Faults
KBL033	Х	Х	Х	Х	Х	х	х	No Fix	Processor DDR VREF Signals May Briefly Exceed JEDEC Spec When Entering S3 State
KBL034	х	х	Х	Х	Х	Х	Х	No Fix	DR6.B0-B3 May Not Report All Breakpoints Matched When a MOV/POP SS is Followed by a Store or an MMX Instruction
KBL035	Х	Х	Х	Х	Х	х	Х	No Fix	ENCLS[EINIT] Instruction May Unexpectedly #GP
KBL036	Х	Х	Х	х	Х	Х	х	No Fix	Intel® PT OVF Packet May be Lost if Immediately Preceding a TraceStop
KBL037	Х	х	×	x	х	х	X	No Fix	WRMSR to IA32_BIOS_UPDT_TRIG May be Counted as Multiple Instructions
KBL038	Х	Х	X	×	Х	Х	х	No Fix	Branch Instructions May Initialize MPX Bound Registers Incorrectly
KBL039	Х	х	×	x	х	х	X	No Fix	Writing a Non-Canonical Value to an LBR MSR Does Not Signal a #GP When Intel® PT is Enabled
KBL040	Х	Х	Х	х	Х	х	х	No Fix	Processor May Run Intel® AVX Code Much Slower Than Expected
KBL041	Х	Х	Х	х	Х	х	х	No Fix	Intel® PT Buffer Overflow May Result in Incorrect Packets
KBL042	Х	Х	Х	×	×	Х	х	No Fix	Last Level Cache Performance Monitoring Events May Be Inaccurate
KBL043	Х	Х	Х	Х	Х	х	Х	No Fix	#GP Occurs Rather Than #DB on Code Page Split Inside an Intel® SGX Enclave



			Processo	or Line / S	Stepping				
Erratum	1	KBL-Y		KBL-U		KBL-H	KBL-S	Status	Title
ID	H-0	H-0 iHDCP2.2	H-0	H-0 iHDCP 2.2	J-1 (23e)	B-0	B-0	Status	Title
KBL044	х	х	Х	Х	Х	х	х	No Fix	Execution of VAESENCLAST Instruction May Produce a #NM Exception Instead of a #UD Exception
KBL045	Х	x	×	Х	Х	х	х	No Fix	Intel® SGX Enclave Accesses to the APIC-Access Page May Cause APIC-Access VM Exits
KBL046	X	Х	Х	Х	Х	Х	Х	No Fix	CR3 Filtering Does Not Compare Bits [11:5] of CR3 and IA32_RTIT_CR3_MATCH in PAE Paging Mode
KBL047	Х	Х	Х	X	X	Х	Х	No Fix	x87 FDP Value May be Saved Incorrectly
KBL048	Х	Х	Х	Х	Х	Х	Х	No Fix	PECI Frequency Limited to 1 MHz
KBL049	Х	Х	Х	X	X	X	х	No Fix	Processor Graphics IOMMU Unit May Not Mask DMA Remapping Faults
KBL050	Х	Х	Х	Х	Х	Х	х	No Fix	Intel® PT CYCThresh Value of 13 is Not Supported
KBL051	Х	Х	Х	Х	Х	х	х	No Fix	Enabling VMX-Preemption Timer Blocks HDC Operation
KBL052	Х	Х	Х	Х	Х	х	х	No Fix	Integrated Audio Codec May Not be Detected
KBL053	Х	Х	Х	х	Х	Х	Х	No Fix	Display Flickering May be Observed with Specific eDP Panels
KBL054	Х	Х	Х	х	×	Х	Х	No Fix	Incorrect Branch Predicted Bit in BTS/BTM Branch Records
KBL055	Х	х	Х	Х	Х	Х	х	No Fix	MACHINE_CLEARS.MEMORY ORDERING Performance Monitoring Event May Undercount
KBL056	Х	Х	Х	х	Х	Х	Х	No Fix	Some Counters May Not Freeze On Performance Monitoring Interrupts
KBL057	Х	х	Х	х	х	х	х	No Fix	Instructions And Branches Retired Performance Monitoring Events May Overcount
KBL058	Х	Х	×	х	х	Х	Х	No Fix	Some OFFCORE_RESPONSE Performance Monitoring Events May Overcount
KBL059	Х	Х	Х	×	×	×	х	No Fix	#GP After RSM May Push Incorrect RFLAGS Value When Intel® PT is Enabled



			Processo	or Line / :	Stepping				
Erratum		KBL-Y		KBL-U		KBL-H	KBL-S	Status	Title
ID	H-0	H-0 iHDCP2.2	H-0	H-0 iHDCP 2.2	J-1 (23e)	B-0	B-0	Status	
KBL060	Х	Х	Х	х	Х	Х	Х	No Fix	Access to SGX EPC Page in BLOCKED State is Not KBL062Reported as an SGX-Induced Page Fault
KBL061	Х	х	X	X	Х	Х	Х	No Fix	MTF VM Exit on XBEGIN Instruction May Save State Incorrectly
KBL062 <sup>1</sup>	х		Х					Fixed	Intel® Turbo Boost Technology May be Incorrectly Reported as Supported on Intel® Core™ i3 U/H/S, Intel® Mobile Pentium®, Intel® Mobile Celeron®, Select Intel® Pentium® and Intel® Celeron® Processors
KBL063	Х	х	X	x	Х	х	Х	No Fix	Performance Monitoring Counters May Undercount When Using CPL Filtering
KBL064	Х		Х					No Fix	Executing a 256 Bit AVX Instruction May Cause Unpredictable Behavior
KBL065	Х		×					No Fix	System May Hang During Display Power Cycles
KBL066	Х	x	×	x	Х	х	Х	No Fix	Certain Non-Canonical IA32_BNDCFGS Values Will Not Cause VM-Entry Failures
KBL067	Х	Х	Х	х	Х	Х	Х	No Fix	PEBS Eventing IP Field May Be Incorrect Under Certain Conditions
KBL068	Х	Х	х	x	Х	Х	Х	No Fix	HWP's Guaranteed_Performance Updated Only on Configurable TDP Changes
KBL069	Х	х	Х	х	Х	Х	Х	No Fix	RF May be Incorrectly Set in The EFLAGS That is Saved on a Fault in PEBS or BTS
KBL070	Х	Х	×	X	Х	Х	Х	No Fix	Intel® PT ToPA PMI Does Not Freeze Performance Monitoring Counters
KBL071	Х	Х	Х	х	Х	Х	Х	No Fix	HWP's Maximum_Performance Value is Reset to 0xFF
KBL072	Х	Х	×	х	Х	Х	Х	No Fix	HWP's Guaranteed_Performance and Relevant Status/Interrupt May be Updated More Than Once Per Second
KBL073	х	х	Х	х	Х	Х	Х	No Fix	Some Memory Performance Monitoring Events May Produce Incorrect Results When Filtering on Either OS or USR Modes
KBL074	Х	Х	Х	Х	х	x	х	No Fix	HWP May Generate Thermal Interrupt While Not Enabled



			Processo	or Line / S	Stepping				
Erratum	1	KBL-Y		KBL-U		KBL-H	KBL-S	Status	Title
ID	H-0	H-0 iHDCP2.2	H-0	H-0 iHDCP 2.2	J-1 (23e)	B-0	B-0	Status	Title
KBL075	Х	Х	Х	х	Х	х	х	No Fix	Camera Device Does Not Issue an MSI When INTx is Enabled
KBL076	Х		×					No Fix	An x87 Store Instruction Which Pends #PE May Lead to Unexpected Behavior When EPT A/D is Enabled.
KBL077	Х		Х					No Fix	Use of VMASKMOV to Store When Using EPT May Fail
KBL078	Х	Х	Х	×		х		No Fix	PECI May Not be Functional After Package C10 Resume
KBL079						X	Х	No Fix	Attempts to Retrain a PCIe* Link May be Ignored
KBL080						X	X	Fixed	PCIe* Expansion ROM Base Address Register May be Incorrect
KBL081						Х	Х	No Fix	PCIe* Port Does Not Support DLL Link Activity Reporting
KBL082	Х	×	×	×	x	X	x	No Fix	BNDLDX And BNDSTX May Not Signal #GP on Non-Canonical Bound Directory Access
KBL083	Х	х	Х	х	Х	Х	Х	No Fix	RING_PERF_LIMIT_REASONS May be Incorrect
KBL084						Х	Х	No Fix	Processor May Exceed VCCCore ICCMAX During Multi-core Turbo
KBL085	х	×	X	X	Х	×	X	No Fix	Performance Monitoring Load Latency Events May Be Inaccurate For Gather Instructions
KBL086					х			No Fix	EDRAM Corrected Error Events May Not be Properly Logged After a Warm Reset
KBL087	Х	х	Х	Х	Х			No Fix	Unpredictable System Behavior May Occur When System Agent Enhanced Intel® Speedstep® is Enabled
KBL088	Х	Х	Х	х	х	х	х	No Fix	Processor May Hang Under Complex Scenarios
KBL089	Х	Х	×	Х	Х	х	х	No Fix	Some Bits in MSR_MISC_PWR_MGMT May be Updated on Writing Illegal Values to This MSR
KBL090	х	х	Х	Х	Х	х	х	No Fix	Violations of Intel® Software Guard Extensions (Intel® SGX) Access-Control Requirements Produce #GP Instead of #PF



			Processo	or Line / S					
Erratum	KBL-Y		KBL-U			KBL-H	KBL-S	Status	Title
ID	H-0	H-0 iHDCP2.2	H-0	H-0 iHDCP 2.2	J-1 (23e)	B-0	B-0		
KBL091	Х	Х	Х	Х	Х	Х	х	No Fix	IA32_RTIT_CR3_MATCH MSR Bits[11:5] Are Treated As Reserved
KBL092	Х	Х	х	×	х	х	х	Х	APIC Timer Interrupt May Not be Generated at The Correct Time In TSC-Deadline Mode
KBL093	Х	Х	X	×	Х	X	Х	Х	The Intel PT CR3 Filter is Not Re- evaluated on VM Entry
KBL094	Х	×	Х	Х	Х	Х	х	Х	Display Slowness May be Observed Under Certain Display Commands Scenario

#### Notes:

- 1. Affects 7th Generation Intel® Core™ i3 U, Intel® Pentium®, Intel® Celeron® Processors.
- 2. Processor line and Stepping information:
- Y-Processor Line stepping H-0:
  - Without iHDCP2.2 (Mobile)
  - With iHDCP2.2 (Mobile)
- U-Processor Line stepping: H-0
  - Without iHDCP2.2 (Mobile)
  - With iHDCP2.2 (Mobile)

§



# **Errata**

KBL001	Reported Memory Type May Not Be Used to Access the VMCS and Referenced Data Structures
Problem	Bits 53:50 of the IA32_VMX_BASIC MSR report the memory type that the processor uses to access the VMCS and data structures referenced by pointers in the VMCS. Due to this erratum, a VMX access to the VMCS or referenced data structures will instead use the memory type that the MTRRs (memory-type range registers) specify for the physical address of the access.
Implication	Bits 53:50 of the IA32_VMX_BASIC MSR report that the WB (write-back) memory type will be used but the processor may use a different memory type.
Workaround	Software should ensure that the VMCS and referenced data structures are located at physical addresses that are mapped to WB memory type by the MTRRs.
Status	For the steppings affected, see the Summary Table of Changes.

KBL002	Instruction Fetch May Cause Machine Check if Page Size and Memory Type Was Changed Without Invalidation
Problem	This erratum may cause a machine-check error (IA32_MCi_STATUS.MCACOD=0150H) on the fetch of an instruction that crosses a 4-KByte address boundary. It applies only if (1) the 4-KByte linear region on which the instruction begins is originally translated using a 4-KByte page with the WB memory type; (2) the paging structures are later modified so that linear region is translated using a large page (2-MByte, 4-MByte, or 1-GByte) with the UC memory type; and (3) the instruction fetch occurs after the paging-structure modification but before software invalidates any TLB entries for the linear region.
Implication	Due to this erratum an unexpected machine check with error code 0150H may occur, possibly resulting in a shutdown. Intel has not observed this erratum with any commercially available software.
Workaround	Software should not write to a paging-structure entry in a way that would change, for any linear address, both the page size and the memory type. It can instead use the following algorithm: first clear the P flag in the relevant paging-structure entry (e.g., PDE); then invalidate any translations for the affected linear addresses; and then modify the relevant paging-structure entry to set the P flag and establish the new page size and memory type.
Status	For the steppings affected, see the Summary Table of Changes.

KBL003	Execution of VAESIMC or VAESKEYGENASSIST With An Illegal Value for VEX.vvvv May Produce a #NM Exception
Problem	The VAESIMC and VAESKEYGENASSIST instructions should produce a #UD (Invalid-Opcode) exception if the value of the vvvv field in the VEX prefix is not 1111b. Due to this erratum, if CR0.TS is "1", the processor may instead produce a #NM (Device-Not-Available) exception.
Implication	Due to this erratum, some undefined instruction encodings may produce a #NM instead of a #UD exception.
Workaround	Software should always set the vvvv field of the VEX prefix to 1111b for instances of the VAESIMC and VAESKEYGENASSIST instructions.



Status	For the steppings affected, see the Summary Table of Changes.
KBL004	The Corrected Error Count Overflow Bit in IA32_MC0_STATUS is Not Updated When The UC Bit is Set
Problem	After a UC (uncorrected) error is logged in the IA32_MC0_STATUS MSR (401H), corrected errors will continue to be counted in the lower 14 bits (bits 51:38) of the Corrected Error Count. Due to this erratum, the sticky count overflow bit (bit 52) of the Corrected Error Count will not get updated when the UC bit (bit 61) is set to 1.
Implication	The Corrected Error Count Overflow indication will be lost if the overflow occurs after an uncorrectable error has been logged.
Workaround	None identified
Status	For the steppings affected, see the Summary Table of Changes.

KBL005	VM Exit May Set IA32_EFER.NXE When IA32_MISC_ENABLE Bit 34 is Set to 1
Problem	When "XD Bit Disable" in the IA32_MISC_ENABLE MSR (1A0H) bit 34 is set to 1, it should not be possible to enable the "execute disable" feature by setting IA32_EFER.NXE. Due to this erratum, a VM exit that occurs with the 1-setting of the "load IA32_EFER" VM-exit control may set IA32_EFER.NXE even if IA32_MISC_ENABLE bit 34 is set to 1. This erratum can occur only if IA32_MISC_ENABLE bit 34 was set by guest software in VMX non-root operation.
Implication	Software in VMX root operation may execute with the "execute disable" feature enabled despite the fact that the feature should be disabled by the IA32_MISC_ENABLE MSR. Intel has not observed this erratum with any commercially available software.
Workaround	A virtual-machine monitor should not allow guest software to write to the IA32_MISC_ENABLE MSR
Status	For the steppings affected, see the Summary Table of Changes.

KBL006	SMRAM State-Save Area Above the 4GB Boundary May Cause Unpredictable System Behavior
Problem	If BIOS uses the RSM instruction to load the SMBASE register with a value that would cause any part of the SMRAM state-save area to have an address above 4-GBytes, subsequent transitions into and out of SMM (system-management mode) might save and restore processor state from incorrect addresses.
Implication	This erratum may cause unpredictable system behavior. Intel has not observed this erratum with any commercially available system.
Workaround	Ensure that the SMRAM state-save area is located entirely below the 4GB address boundary.
Status	For the steppings affected, see the Summary Table of Changes.



KBL007	x87 FPU Exception (#MF) May be Signaled Earlier Than Expected
Problem	x87 instructions that trigger #MF normally service interrupts before the #MF. Due to this erratum, if an instruction that triggers #MF is executing when an Enhanced Intel SpeedStep® Technology transitions, an Intel® Turbo Boost Technology transitions, or a Thermal Monitor events occurs, the #MF may be taken before pending interrupts are serviced.
Implication	Software may observe #MF being signaled before pending interrupts are serviced.
Workaround	None identified.
Status	For the steppings affected, see the Summary Table of Changes.

KBL008	Incorrect FROM_IP Value For an RTM Abort in BTM or BTS May be Observed
Problem	During RTM (Restricted Transactional Memory) operation when branch tracing is enabled using BTM (Branch Trace Message) or BTS (Branch Trace Store), the incorrect EIP value (From_IP pointer) may be observed for an RTM abort.
Implication	Due to this erratum, the From_IP pointer may be the same as that of the immediately preceding taken branch.
Workaround	None identified.
Status	For the steppings affected, see the Summary Table of Changes.

KBL009	DR6 Register May Contain an Incorrect Value When a MOV to SS or POP SS Instruction is Followed by an XBEGIN Instruction
Problem	If XBEGIN is executed immediately after an execution of MOV to SS or POP SS, a transactional abort occurs and the logical processor restarts execution from the fallback instruction address. If execution of the instruction at that address causes a debug exception, bits [3:0] of the DR6 register may contain an incorrect value.
Implication	When the instruction at the fallback instruction address causes a debug exception, DR6 may report a breakpoint that was not triggered by that instruction, or it may fail to report a breakpoint that was triggered by the instruction.
Workaround	Avoid following a MOV SS or POP SS instruction immediately with an XBEGIN instruction.
Status	For the steppings affected, see the Summary Table of Changes.

KBL010	Opcode Bytes F3 OF BC May Execute As TZCNT Even When TZCNT Not Enumerated by CPUID
Problem	If CPUID.(EAX=07H, ECX=0):EBX.BMI1 (bit 3) is 1 then opcode bytes F3 0F BC should be interpreted as TZCNT otherwise they will be interpreted as REP BSF. Due to this erratum, opcode bytes F3 0F BC may execute as TZCNT even if CPUID.(EAX=07H, ECX=0):EBX.BMI1 (bit 3) is 0.
Implication	Software that expects REP prefix before a BSF instruction to be ignored may not operate correctly since there are cases in which BSF and TZCNT differ with regard to the flags that are set and how the destination operand is established.
Workaround	Software should use the opcode bytes F3 0F BC only if CPUID.(EAX=07H, ECX=0):EBX.BMI1 (bit 3) is 1 and only if the functionality of TZCNT (and not BSF) is desired.



Status	For the steppings affected, see the Summary Table of Changes.
KBL011	<b>#GP on Segment Selector Descriptor that Straddles Canonical Boundary May Not Provide Correct Exception Error Code</b>
Problem	During a #GP (General Protection Exception), the processor pushes an error code on to the exception handler's stack. If the segment selector descriptor straddles the canonical boundary, the error code pushed onto the stack may be incorrect.
Implication	An incorrect error code may be pushed onto the stack. Intel has not observed this erratum with any commercially available software.
Workaround	None identified.
Status	For the steppings affected, see the Summary Table of Changes.

KBL012	The SMSW Instruction May Execute Within an Enclave
Problem	The SMSW instruction is illegal within an SGX (Software Guard Extensions) enclave, and an attempt to execute it within an enclave should result in a #UD (invalid-opcode exception). Due to this erratum, the instruction executes normally within an enclave and does not cause a #UD.
Implication	The SMSW instruction provides access to CR0 bits 15:0 and will provide that information inside an enclave. These bits include NE, ET, TS, EM, MP and PE.
Workaround	None identified. If SMSW execution inside an enclave is unacceptable, system software should not enable SGX.
Status	For the steppings affected, see the Summary Table of Changes.

KBL013	WRMSR to IA32_BIOS_UPDT_TRIG Concurrent With an SMX SENTER/SEXIT May Result in a System Hang
Problem	Performing WRMSR to IA32_BIOS_UPDT_TRIG (MSR 79H) on a logical processor while another logical processor is executing an SMX (Safer Mode Extensions) SENTER/SEXIT operation (GETSEC[SENTER] or GETSEC[SEXIT] instruction) may cause the processor to hang.
Implication	When this erratum occurs, the system will hang. Intel has not observed this erratum with any commercially available system.
Workaround	None identified.
Status	For the steppings affected, see the Summary Table of Changes.

KBL014	Intel® PT TIP.PGD May Not Have Target IP Payload
Problem	When Intel PT (Intel Processor Trace) is enabled and a direct unconditional branch clears IA32_RTIT_STATUS.FilterEn (MSR 571H, bit 0), due to this erratum, the resulting TIP.PGD (Target IP Packet, Packet Generation Disable) may not have an IP payload with the target IP.
Implication	It may not be possible to tell which instruction in the flow caused the TIP.PGD using only the information in trace packets when this erratum occurs.
Workaround	The Intel PT trace decoder can compare direct unconditional branch targets in the source with the FilterEn address range(s) to determine which branch cleared FilterEn.



Status	For the steppings affected, see the Summary Table of Changes.
	Operand-Size Override Prefix Causes 64-bit Operand Form of MOVBE
KBL015	Instruction to Cause a #UD
Problem	Execution of a 64 bit operand MOVBE instruction with an operand-size override instruction prefix (66H) may incorrectly cause an invalid-opcode exception (#UD).
Implication	A MOVBE instruction with both REX.W=1 and a 66H prefix will unexpectedly cause an #UD (invalid-opcode exception). Intel has not observed this erratum with any commercially available software.
Workaround	Do not use a 66H instruction prefix with a 64-bit operand MOVBE instruction.
Status	For the steppings affected, see the Summary Table of Changes.

KBL016	Execution of FXSAVE or FXRSTOR With the VEX Prefix May Produce a #NM Exception
Problem	Attempt to use FXSAVE or FXRSTOR with a VEX prefix should produce a #UD (Invalid-Opcode) exception. If either the TS or EM flag bits in CRO are set, a #NM (device-not-available) exception will be raised instead of #UD exception.
Implication	Due to this erratum a #NM exception may be signaled instead of a #UD exception on an FXSAVE or an FXRSTOR with a VEX prefix.
Workaround	Software should not use FXSAVE or FXRSTOR with the VEX prefix.
Status	For the steppings affected, see the Summary Table of Changes.

KBL017	WRMSR May Not Clear The Sticky Count Overflow Bit in The IA32_MCi_STATUS MSRs' Corrected Error Count Field
Problem	The sticky count overflow bit is the most significant bit (bit 52) of the Corrected Error Count Field (bits[52:38]) in IA32_MCi_STATUS MSRs. Once set, the sticky count overflow bit may not be cleared by a WRMSR instruction. When this occurs, that bit can only be cleared by power-on reset.
Implication	Software that uses the Corrected Error Count field and expects to be able to clear the sticky count overflow bit may misinterpret the number of corrected errors when the sticky count overflow bit is set. This erratum does not affect threshold-based CMCI (Corrected Machine Check Error Interrupt) signaling.
Workaround	None identified.
Status	For the steppings affected, see the Summary Table of Changes.

KBL018	PEBS Eventing IP Field May be Incorrect After Not-Taken Branch
Problem	When a PEBS (Precise-Event-Based-Sampling) record is logged immediately after a not-taken conditional branch (Jcc instruction), the Eventing IP field should contain the address of the first byte of the Jcc instruction. Due to this erratum, it may instead contain the address of the instruction preceding the Jcc instruction.
Implication	Performance monitoring software using PEBS may incorrectly attribute PEBS events that occur on a Jcc to the preceding instruction.
Workaround	None identified.



Status	For the steppings affected, see the Summary Table of Changes.
KBL019	Debug Exceptions May Be Lost or Misreported Following WRMSR to IA32_BIOS_UPDT_TRIG
Problem	If the WRMSR instruction writes to the IA32_BIOS_UPDT_TRIG MSR (79H) immediately after an execution of MOV SS or POP SS that generated a debug exception, the processor may fail to deliver the debug exception or, if it does, the DR6 register contents may not correctly reflect the causes of the debug exception.
Implication	Debugging software may fail to operate properly if a debug exception is lost or does not report complete information.
Workaround	Software should avoid using WRMSR instruction immediately after executing MOV SS or POP SS
Status	For the steppings affected, see the Summary Table of Changes.

KBL020	Complex Interactions With Internal Graphics May Impact Processor Responsiveness
Problem	Under complex conditions associated with the use of internal graphics, the processor may exceed the MAX_LAT CSR values (PCI configuration space, offset 03FH, bits[7:0]).
Implication	When this erratum occurs, the processor responsiveness is affected. Intel has not observed this erratum with any commercially available software.
Workaround	None identified.
Status	For the steppings affected, see the Summary Table of Changes.

KBL021	Intel® Processor Trace PSB+ Packets May Contain Unexpected Packets
Problem	Some Intel Processor Trace packets should be issued only between TIP.PGE (Target IP Packet.Packet Generation Enable) and TIP.PGD (Target IP Packet.Packet Generation Disable) packets. Due to this erratum, when a TIP.PGE packet is generated it may be preceded by a PSB+ (Packet Stream Boundary) that incorrectly includes FUP (Flow Update Packet) and MODE.Exec packets.
Implication	Due to this erratum, FUP and MODE.Exec may be generated unexpectedly.
Workaround	Decoders should ignore FUP and MODE.Exec packets that are not between TIP.PGE and TIP.PGD packets.
Status	For the steppings affected, see the Summary Table of Changes.

KBL022	Placing an Intel® PT ToPA in Non-WB Memory or Writing It Within a Transactional Region May Lead to System Instability
Problem	If an Intel PT (Intel® Processor Trace) ToPA (Table of Physical Addresses) is not placed in WB (writeback) memory or is written by software executing within an Intel® TSX (Intel® Transactional Synchronization Extension) transactional region, the system may become unstable.
Implication	Unusual treatment of the ToPA may lead to system instability.
Workaround	None identified. Intel PT ToPA should reside in WB memory and should not be written within a Transactional Region.



Status	For the steppings affected, see the Summary Table of Changes.
KBL023	VM Entry That Clears TraceEn May Generate a FUP
Problem	If VM entry clears Intel® PT (Intel Processor Trace) IA32_RTIT_CTL.TraceEn (MSR 570H, bit 0) while PacketEn is 1 then a FUP (Flow Update Packet) will precede the TIP.PGD (Target IP Packet, Packet Generation Disable). VM entry can clear TraceEn if the VM-entry MSR-load area includes an entry for the IA32_RTIT_CTL MSR.
Implication	When this erratum occurs, an unexpected FUP may be generated that creates the appearance of an asynchronous event taking place immediately before or during the VM entry.
Workaround	The Intel PT trace decoder may opt to ignore any FUP whose IP matches that of a VM entry instruction.
Status	For the steppings affected, see the Summary Table of Changes.

KBL024	Performance Monitor Event For Outstanding Offcore Requests And Snoop Requests May be Incorrect
Problem	The performance monitor event OFFCORE_REQUESTS_OUTSTANDING (Event 60H, any Umask Value) should count the number of offcore outstanding transactions each cycle. Due to this erratum, the counts may be higher or lower than expected.
Implication	The performance monitor event OFFCORE_REQUESTS_OUTSTANDING may reflect an incorrect count.
Workaround	None identified.
Status	For the steppings affected, see the Summary Table of Changes.

KBL025	ENCLU[EGETKEY] Ignores KEYREQUEST.MISCMASK
Problem	The Intel® SGX (Software Guard Extensions) ENCLU[EGETKEY] instruction ignores the MISCMASK field in KEYREQUEST structure when computing a provisioning key, a provisioning seal key, or a seal key.
Implication	ENCLU[EGETKEY] will return the same key in response to two requests that differ only in the value of KEYREQUEST.MISCMASK. Intel has not observed this erratum with any commercially available software.
Workaround	When executing the ENCLU[EGETKEY] instruction, software should ensure the bits set in KEYREQUEST.MISCMASK are a subset of the bits set in the current SECS's MISCSELECT field.
Status	For the steppings affected, see the Summary Table of Changes.

KBL026	POPCNT Instruction May Take Longer to Execute Than Expected
Problem	POPCNT instruction execution with a 32 or 64 bit operand may be delayed until previous non-dependent instructions have executed.
Implication	Software using the POPCNT instruction may experience lower performance than expected.
Workaround	None identified
Status	For the steppings affected, see the Summary Table of Changes.



KBL027	ENCLU[EREPORT] May Cause a #GP When TARGETINFO.MISCSELECT is Non-Zero
Problem	The Intel® SGX (Software Guard extensions) ENCLU[EREPORT] instruction may cause a #GP (general protection fault) if any bit is set in TARGETINFO structure's MISCSELECT field.
Implication	This erratum may cause unexpected general-protection exceptions inside enclaves.
Workaround	When executing the ENCLU[EREPORT] instruction, software should ensure the bits set in TARGETINFO.MISCSELECT are a subset of the bits set in the current SECS's MISCSELECT field.
Status	For the steppings affected, see the Summary Table of Changes.

KBL028	A VMX Transition Attempting to Load a Non-Existent MSR May Result in a Shutdown
Problem	A VMX transition may result in a shutdown (without generating a machine-check event) if a non-existent MSR is included in the associated MSR-load area. When such a shutdown occurs, a machine check error will be logged with IA32_MCi_STATUS.MCACOD (bits [15:0]) of 406H, but the processor does not issue the special shutdown cycle. A hardware reset must be used to restart the processor.
Implication	Due to this erratum, the hypervisor may experience an unexpected shutdown.
Workaround	Software should not configure VMX transitions to load non-existent MSRs.
Status	For the steppings affected, see the Summary Table of Changes.

KBL029	Transitions Out of 64-bit Mode May Lead to an Incorrect FDP And FIP
Problem	A transition from 64-bit mode to compatibility or legacy modes may result in cause a subsequent x87 FPU state save to zeroing bits [63:32] of the FDP (x87 FPU Data Pointer Offset) and the FIP (x87 FPU Instruction Pointer Offset).
Implication	Leaving 64-bit mode may result in incorrect FDP and FIP values when x87 FPU state is saved.
Workaround	None identified. 64-bit software should save x87 FPU state before leaving 64-bit mode if it needs to access the FDP and/or FIP values.
Status	For the steppings affected, see the Summary Table of Changes.

KBL030	Intel® PT FUP May be Dropped After OVF
Problem	Some Intel PT (Intel Processor Trace) OVF (Overflow) packets may not be followed by a FUP (Flow Update Packet) or TIP.PGE (Target IP Packet, Packet Generation Enable).
Implication	When this erratum occurs, an unexpected packet sequence is generated.
Workaround	When it encounters an OVF without a following FUP or TIP.PGE, the Intel PT trace decoder should scan for the next TIP, TIP.PGE, or PSB+ to resume operation.
Status	For the steppings affected, see the Summary Table of Changes.



KBL031	ENCLS[ECREATE] Causes #GP if Enclave Base Address is Not Canonical
Problem	The ENCLS[ECREATE] instruction uses an SECS (SGX enclave control structure) referenced by the SRCPAGE pointer in the PAGEINFO structure, which is referenced by the RBX register. Due to this erratum, the instruction causes a #GP (general-protection fault) if the SECS attributes indicate that the enclave should operate in 64-bit mode and the enclave base linear address in the SECS is not canonical.
Implication	System software will incur a general-protection fault if it mistakenly programs the SECS with a non-canonical address. Intel has not observed this erratum with any commercially available software.
Workaround	System software should always specify a canonical address as the base address of the 64-bit mode enclave.
Status	For the steppings affected, see the Summary Table of Changes.

KBL032	Processor Graphics IOMMU Unit May Report Spurious Faults
Problem	The IOMMU unit for Processor Graphics pre-fetches context (or extended-context) entries to improve performance. Due to the erratum, the IOMMU unit may report spurious DMA remapping faults if prefetching encounters a context (or extended-context) entry which is not marked present.
Implication	Software may observe spurious DMA remapping faults when the present bit for the context (or extended-context) entry corresponding to the Processor Graphics device (Bus: 0; Device: 2; Function: 0) is cleared. These faults may be reported when the Processor Graphics device is quiescent.
Workaround	None identified. Instead of marking a context not present, software should mark the context (or extended-context) entry present while using the page table to indicate all the memory pages referenced by the context entry is not present.
Status	For the steppings affected, see the Summary Table of Changes.

KBL033	Processor DDR VREF Signals May Briefly Exceed JEDEC Spec When Entering S3 State
Problem	Voltage glitch of up to 200mV on the VREF signal lasting for about 1mS may be observed when entering System S3 state. This violates the JEDEC DDR specifications.
Implication	Intel has not observed this erratum to impact the operation of any commercially available system.
Workaround	None identified.
Status	For the steppings affected, see the Summary Table of Changes.



KBL034	DR6.B0-B3 May Not Report All Breakpoints Matched When a MOV/POP SS is Followed by a Store or an MMX Instruction
Problem	Normally, data breakpoints matches that occur on a MOV SS, r/m or POP SS will not cause a debug exception immediately after MOV/POP SS but will be delayed until the instruction boundary following the next instruction is reached. After the debug exception occurs, DR6.B0-B3 bits will contain information about data breakpoints matched during the MOV/POP SS as well as breakpoints detected by the following instruction. Due to this erratum, DR6.B0-B3 bits may not contain information about data breakpoints matched during the MOV/POP SS when the following instruction is either an MMX instruction that uses a memory addressing mode with an index or a store instruction.
Implication	When this erratum occurs, DR6 may not contain information about all breakpoints matched. This erratum will not be observed under the recommended usage of the MOV SS,r/m or POP SS instructions (i.e., following them only with an instruction that writes (E/R)SP).
Workaround	None identified.
Status	For the steppings affected, see the Summary Table of Changes.

KBL035	ENCLS[EINIT] Instruction May Unexpectedly #GP
Problem	When using Intel® SGX (Software Guard Extensions), the ENCLS[EINIT] instruction will incorrectly cause a #GP (general protection fault) if the MISCSELECT field of the SIGSTRUCT structure is not zero.
Implication	This erratum may cause an unexpected #GP, but only if software has set bits in the MISCSELECT field in SIGSTRUCT structure that do not correspond to extended features that can be written to the MISC region of the SSA (State Save Area). Intel has not observed this erratum with any commercially available software.
Workaround	When executing the ENCLS[EINIT] instruction, software should only set bits in the MISCSELECT field in the SIGSTRUCT structure that are enumerated as 1 by CPUID.(EAX=12H,ECX=0):EBX (the bit vector of extended features that can be written to the MISC region of the SSA).
Status	For the steppings affected, see the Summary Table of Changes.

KBL036	Intel® PT OVF Packet May be Lost if Immediately Preceding a TraceStop
Problem	If an Intel PT (Intel® Processor Trace) internal buffer overflow occurs immediately before software executes a taken branch or event that enters an Intel PT TraceStop region, the OVF (Overflow) packet may be lost.
Implication	The trace decoder will not see the OVF packet, nor any subsequent packets (e.g., TraceStop) that were lost due to overflow.
Workaround	None identified.
Status	For the steppings affected, see the Summary Table of Changes.

KBL037	WRMSR to IA32_BIOS_UPDT_TRIG May be Counted as Multiple Instructions
Problem	When software loads a microcode update by writing to MSR IA32_BIOS_UPDT_TRIG (79H) on multiple logical processors in parallel, a logical processor may, due to this erratum, count the WRMSR instruction as multiple instruction-retired events.



Implication	Performance monitoring with the instruction-retired event may over count by up to four extra events per instance of WRMSR which targets the IA32_BIOS_UPDT_TRIG register.
Workaround	None identified.
Status	For the steppings affected, see the Summary Table of Changes.

KBL038	Branch Instructions May Initialize MPX Bound Registers Incorrectly
Problem	Depending on the current Intel® MPX (Memory Protection Extensions) configuration, execution of certain branch instructions (near CALL, near RET, near JMP, and Jcc instructions) without a BND prefix (F2H) initialize the MPX bound registers. Due to this erratum, execution of such a branch instruction on a user-mode page may not use the MPX configuration register appropriate to the current privilege level (BNDCFGU for CPL 3 or BNDCFGS otherwise) for determining whether to initialize the bound registers; it may thus initialize the bound registers when it should not, or fail to initialize them when it should.
Implication	After a branch instruction on a user-mode page has executed, a #BR (bound-range) exception may occur when it should not have or a #BR may not occur when one should have.
Workaround	If supervisor software is not expected to execute instructions on user-mode pages, software can avoid this erratum by setting CR4.SMEP[bit 20] to enable supervisor-mode execution prevention (SMEP). If SMEP is not available or if supervisor software is expected to execute instructions on user-mode pages, no workaround is identified.
Status	For the steppings affected, see the Summary Table of Changes.

KBL039	Writing a Non-Canonical Value to an LBR MSR Does Not Signal a #GP When Intel® PT is Enabled
Problem	If Intel PT (Intel Processor Trace) is enabled, WRMSR will not cause a general-protection exception (#GP) on an attempt to write a non-canonical value to any of the following MSRs:  • MSR_LASTBRANCH_{0 - 31}_FROM_IP (680H – 69FH)  • MSR_LASTBRANCH{0 - 31}_TO_IP (6C0H – 6DFH)  • MSR_LASTBRANCH_FROM_IP (1DBH)  • MSR_LASTBRANCH_TO_IP (1DCH)  • MSR_LASTINT_FROM_IP (1DDH)  • MSR_LASTINT_TO_IP (1DEH)Instead the same behavior will occur as if a canonical value had been written. Specifically, the WRMSR will be dropped and the MSR value will not be changed.
Implication	Due to this erratum, an expected #GP may not be signaled.
Workaround	None identified.
Status	For the steppings affected, see the Summary Table of Changes.

KBL040	Processor May Run Intel® AVX Code Much Slower Than Expected
Problem	After a C6 state exit, the execution rate of AVX instructions may be reduced.
Implication	Applications using AVX instructions may run slower than expected.



Workaround	It is possible for the BIOS to contain a workaround
Status	For the steppings affected, see the Summary Table of Changes.

KBL041	Intel® PT Buffer Overflow May Result in Incorrect Packets
Problem	Under complex micro-architectural conditions, an Intel PT (Processor Trace) OVF (Overflow) packet may be issued after the first byte of a multi-byte CYC (Cycle Count) packet, instead of any remaining bytes of the CYC.
Implication	When this erratum occurs, the splicing of the CYC and OVF packets may prevent the Intel PT decoder from recognizing the overflow. The Intel PT decoder may then encounter subsequent packets that are not consistent with expected behavior.
Workaround	None Identified. The decoder may be able to recognize that this erratum has occurred when a two-byte CYC packet is followed by a single byte CYC, where the latter 2 bytes are 0xf302, and where the CYC packets are followed by a FUP (Flow Update Packet) and a PSB+ (Packet Stream Boundary+). It should then treat the two CYC packets as indicating an overflow.
Status	For the steppings affected, see the Summary Table of Changes.

KBL042	Last Level Cache Performance Monitoring Events May be Inaccurate
Problem	The performance monitoring events LONGEST_LAT_CACHE.REFERENCE (Event 2EH; Umask 4FH) and LONGEST_LAT_CACHE.MISS (Event 2EH; Umask 41H) count requests that reference or miss in the last level cache. However, due to this erratum, the count may be incorrect.
Implication	LONGEST_LAT_CACHE events may be incorrect.
Workaround	None identified. Software may use the following OFFCORE_REQUESTS model-specific sub events that provide related performance monitoring data:  DEMAND_DATA_RD, DEMAND_CODE_RD, DEMAND_RFO, ALL_DATA_RD, L3_MISS_DEMAND_DATA_RD, ALL_REQUESTS.
Status	For the steppings affected, see the Summary Table of Changes.

KBL043	#GP Occurs Rather Than #DB on Code Page Split Inside an Intel® SGX Enclave
Problem	When executing within an Intel® SGX (Software Guard Extensions) enclave, a #GP (general-protection exception) may be delivered instead of a #DB (debug exception) when an instruction breakpoint is detected. This occurs when the instruction to be executed spans two pages, the second of which has an entry in the EPCM (enclave page cache map) that is not valid.
Implication	Debugging software may not be invoked when an instruction breakpoint is detected.
Workaround	Software should ensure that all pages containing enclave instructions have valid EPCM entries.
Status	For the steppings affected, see the Summary Table of Changes.



KBL044	Execution of VAESENCLAST Instruction May Produce a #NM Exception Instead of a #UD Exception
Problem	Execution of VAESENCLAST with VEX.L= 1 should signal a #UD (Invalid Opcode) exception, however, due to the erratum, a #NM (Device Not Available) exception may be signaled.
Implication	As a result of this erratum, an operating system may restore AVX and other state unnecessarily.
Workaround	None identified.
Status	For the steppings affected, see the Summary Table of Changes.

KBL045	Intel® SGX Enclave Accesses to the APIC-Access Page May Cause APIC-Access VM Exits
Problem	In VMX non-root operation, Intel SGX (Software Guard Extensions) enclave accesses to the APIC-access page may cause APIC-access VM exits instead of page faults.
Implication	A VMM (virtual-machine monitor) may receive a VM exit due to an access that should have caused a page fault, which would be handled by the guest OS (operating system).
Workaround	A VMM avoids this erratum if it does not map any part of the EPC (Enclave Page Cache) to the guest's APIC-access address; an operating system avoids this erratum if it does not attempt indirect enclave accesses to the APIC.
Status	For the steppings affected, see the Summary Table of Changes.

KBL046	CR3 Filtering Does Not Compare Bits [11:5] of CR3 and IA32_RTIT_CR3_MATCH in PAE Paging Mode
Problem	In PAE paging mode, the CR3[11:5] are used to locate the page-directory-pointer table. Due to this erratum, those bits of CR3 are not compared to IA32_RTIT_CR3_MATCH (MSR 572H) when IA32_RTIT_CTL.CR3Filter (MSR 570H, bit 7) is set.
Implication	If multiple page-directory-pointer tables are co-located within a 4KB region, CR3 filtering will not be able to distinguish between them so additional processes may be traced.
Workaround	None identified.
Status	For the steppings affected, see the Summary Table of Changes.

KBL047	x87 FDP Value May be Saved Incorrectly
Problem	Execution of the FSAVE, FNSAVE, FSTENV, or FNSTENV instructions in real-address mode or virtual-8086 mode may save an incorrect value for the x87 FDP (FPU data pointer). This erratum does not apply if the last non-control x87 instruction had an unmasked exception.
Implication	Software operating in real-address mode or virtual-8086 mode that depends on the FDP value for non-control x87 instructions without unmasked exceptions may not operate properly.
Workaround	None identified. Software should use the FDP value saved by the listed instructions only when the most recent non-control x87 instruction incurred an unmasked exception.



Status

KBL048	PECI Frequency Limited to 1 MHz
Problem	The PECI (Platform Environmental Control Interface) 3.1 specification's operating frequency range is 0.2 MHz to 2 MHz. Due to this erratum, PECI may be unreliable when operated above 1 MHz.
Implication	Platforms attempting to run PECI above 1 MHz may not behave as expected.
Workaround	None identified. Platforms should limit PECI operating frequency to 1 MHz.
Status	For the steppings affected, see the Summary Table of Changes.

For the steppings affected, see the Summary Table of Changes.

KBL049	Processor Graphics I OMMU Unit May Not Mask DMA Remapping Faults
Problem	Intel® Virtualization Technology for Directed I/O specification specifies setting the FPD (Fault Processing Disable) field in the context (or extended-context) entry of IOMMU to mask recording of qualified DMA remapping faults for DMA requests processed through that context entry. Due to this erratum, the IOMMU unit for Processor Graphics device may record DMA remapping faults from Processor Graphics device (Bus: 0; Device: 2; Function: 0) even when the FPD field is set to 1.
Implication	Software may continue to observe DMA remapping faults recorded in the IOMMU Fault Recording Register even after setting the FPD field.
Workaround	None identified. Software may mask the fault reporting event by setting the IM (Interrupt Mask) field in the IOMMU Fault Event Control register (Offset 038H in GFXVTBAR).
Status	For the steppings affected, see the Summary Table of Changes.

KBL050	Intel® PT CYCThresh Value of 13 is Not Supported
Problem	Intel PT (Intel® Processor Trace) CYC (Cycle Count) threshold is configured through CYCThresh field in bits [22:19] of IA32_RTIT_CTL MSR (570H). A value of 13 is advertised as supported by CPUID (leaf 14H, sub-lead 1H). Due to this erratum, if CYCThresh is set to 13 then the CYC threshold will be 0 cycles instead of 4096 (213-1) cycles.
Implication	CYC packets may be issued in higher rate than expected if threshold value of 13 is used.
Workaround	None identified. Software should not use value of 13 for CYC threshold.
Status	For the steppings affected, see the Summary Table of Changes.

KBL051	Enabling VMX-Preemption Timer Blocks HDC Operation
Problem	HDC (Hardware Duty Cycling) will not put the physical package into the forced idle state while any logical processor is in VMX non-root operation and the "activate VMX-preemption timer" VM-execution control is 1.
Implication	HDC will not provide the desired power reduction when the VMX-preemption timer is active in VMX non-root operation.
Workaround	None identified.
Status	For the steppings affected, see the Summary Table of Changes.



KBL052	Integrated Audio Codec May Not be Detected
Problem	Integrated Audio Codec may lose power when LPSP (Low-Power Single Pipe) mode is enabled for an eDP* (embedded DisplayPort) or DP/HDMI ports. Platforms with Intel® SST (Intel® Smart Sound Technology) enabled are not affected.
Implication	The Audio Bus driver may attempt to do enumeration of Codecs when eDP or DP/HDMI port enters LPSP mode, due to this erratum, the Integrated Audio Codec will not be detected and audio maybe be lost.
Workaround	Intel® Graphics Driver 15.40.11.4312 or later will prevent the Integrated Audio Codec from losing power when LPSP mode is enabled.
Status	For the steppings affected, see the Summary Table of Changes.

KBL053	Display Flickering May be Observed with Specific eDP Panels
Problem	The processor may incorrectly configure transmitter buffer characteristics if the associated eDP panel requests VESA equalization preset 3, 5, 6, or 8.
Implication	Display flickering or display loss maybe observed.
Workaround	Intel® Graphics Driver version 15.40.12.4326 or later contains a workaround for this erratum.
Status	For the steppings affected, see the Summary Table of Changes.

KBL054	Incorrect Branch Predicted Bit in BTS/BTM Branch Records
Problem	BTS (Branch Trace Store) and BTM (Branch Trace Message) send branch records to the Debug Store management area and system bus respectively. The Branch Predicted bit (bit 4 of eighth byte in BTS/BTM records) should report whether the most recent branch was predicted correctly. Due to this erratum, the Branch Predicted bit may be incorrect.
Implication	BTS and BTM cannot be used to determine the accuracy of branch prediction.
Workaround	None identified.
Status	For the steppings affected, see the Summary Table of Changes.

KBL055	MACHINE_CLEARS.MEMORY_ORDERING Performance Monitoring Event May Undercount
Problem	The performance monitoring event MACHINE_CLEARS.MEMORY_ORDERING (Event C3H; Umask 02H) counts the number of machine clears caused by memory ordering conflicts. However due to this erratum, this event may undercount for VGATHER*/VPGATHER* instructions of four or more elements.
Implication	MACHINE_CLEARS.MEMORY_ORDERING performance monitoring event may undercount.
Workaround	None identified.
Status	For the steppings affected, see the Summary Table of Changes.



KBL056	CTR_FRZ May Not Freeze Some Counters
Problem	IA32_PERF_GLOBAL_STATUS.CTR_FRZ (MSR 38EH, bit 59) is set when either (1) IA32_DEBUGCTL.FREEZE_PERFMON_ON_PMI (MSR 1D9H, bit 12) is set and a PMI is triggered, or (2) software sets bit 59 of IA32_PERF_GLOBAL_STATUS_SET (MSR 391H). When set, CTR_FRZ should stop all core performance monitoring counters from counting. However, due to this erratum, IA32_PMC4-7 (MSR C5-C8H) may not stop counting. IA32_PMC4-7 are only available when a processor core is not shared by two logical processors.
Implication	General performance monitoring counters 4-7 may not freeze when IA32_PERF_GLOBAL_STATUS.CTR_FRZ is set.
Workaround	None identified.
Status	For the steppings affected, see the Summary Table of Changes.

KBL057	Instructions And Branches Retired Performance Monitoring Events May Overcount
	The performance monitoring events INST_RETIRED (Event C0H; any Umask value) and BR_INST_RETIRED (Event C4H; any Umask value) count instructions retired and branches retired, respectively. However, due to this erratum, these events may overcount in certain conditions when:
Problem	- Executing VMASKMOV* instructions with at least one masked vector element
	- Executing REP MOVS or REP STOS with Fast Strings enabled (IA32_MISC_ENABLES MSR (1A0H), bit 0 set)
	- An MPX #BR exception occurred on BNDLDX/BNDSTX instructions and the BR_INST_RETIRED (Event C4H; Umask is 00H or 04H) is used.
Implication	INST_RETIRED and BR_INST_RETIRED performance monitoring events may overcount.
Workaround	None identified.
Status	For the steppings affected, see the Summary Table of Changes.

KBL058	Some OFFCORE_RESPONSE Performance Monitoring Events May Overcount
Problem	The performance monitoring events OFFCORE_RESPONSE (Events B7H and BBH) should count off-core responses matching the request-response configuration specified in MSR_OFFCORE_RSP_0 and MSR_OFFCORE_RSP_1 (1A6H and 1A7H, respectively) for core-originated requests. However, due to this erratum, DMND_RFO (bit 1), DMND_IFETCH (bit 2) and OTHER (bit 15) request types may overcount.
Implication	Some OFFCORE_RESPONSE events may overcount.
Workaround	None identified. Software may use the following model-specific events that provide related performance monitoring data: OFFCORE_REQUESTS (all sub-events), L2_TRANS.L2_WB and L2_RQSTS.PF_MISS.
Status	For the steppings affected, see the Summary Table of Changes.



KBL059	Instructions Fetch #GP After RSM During Inter® PT May Push Incorrect RFLAGS Value on Stack
Problem	If Intel PT (Processor Trace) is enabled, a #GP (General Protection Fault) caused by the instruction fetch immediately following execution of an RSM instruction may push an incorrect value for RFLAGS onto the stack.
Implication	Software that relies on RFLAGS value pushed on the stack under the conditions described may not work properly.
Workaround	None identified.
Status	For the steppings affected, see the Summary Table of Changes.

KBL060	Access to SGX EPC Page in BLOCKED State is Not Reported as an SGX-Induced Page Fault
Problem	If a page fault results from attempting to access a page in the SGX (Intel® Software Guard Extensions) EPC (Enclave Page Cache) that is in the BLOCKED state, the processor does not set bit 15 of the error code and thus fails to indicate that the page fault was SGX-induced.
Implication	Due to this erratum, software may not recognize these page faults as being SGX-induced.
Workaround	Before using the EBLOCK instruction to marking a page as BLOCKED, software should use paging to mark the page not present.
Status	For the steppings affected, see the Summary Table of Changes.

KBL061	MTF VM Exit on XBEGIN Instruction May Save State Incorrectly
Problem	Execution of an XBEGIN instruction while the monitor trap flag VM-execution control is 1 will be immediately followed by an MTF VM exit. If advanced debugging of RTM transactional regions has been enabled, the VM exit will erroneously save as instruction pointer the address of the XBEGIN instruction instead of the fallback instruction address specified by the XBEGIN instruction. In addition, it will erroneously set bit 16 of the pending-debug-exceptions field in the VMCS indicating that a debug exception or a breakpoint exception occurred.
Implication	Software using the monitor trap flag to debug or trace transactional regions may not operate properly. Intel has not observed this erratum with any commercially available software.
Workaround	None identified
Status	For the steppings affected, see the Summary Table of Changes.

KBL062	Intel® Turbo Boost Technology May be Incorrectly Reported as Supported on Intel® Core™ i3 U/H/S, Select Intel® Mobile Pentium®, Intel® Mobile Celeron®, Intel® Pentium® and Intel® Celeron® Processors
Problem	These processors may incorrectly report support for Intel® Turbo Boost Technology via CPUID.06H.EAX bit 1.
Implication	The CPUID instruction may report Turbo Boost Technology as supported even though the processor does not permit operation above the Base Frequency.
Workaround	None identified.
Status	For the steppings affected, see the Summary Table of Changes.



KBL063	Performance Monitoring Counters May Undercount When Using CPL Filtering
Problem	Performance Monitoring counters configured to count only OS or only USR events by setting exactly one of bits 16 or 17 in IA32_PERFEVTSELx MSRs (186H-18DH) may not count for a brief period during the transition to a new CPL.
Implication	A measurement of ring transitions (using the edge-detect bit 18 in IA32_PERFEVTSELx) may undercount, such as CPL_CYCLES.RINGO_TRANS (Event 5CH, Umask 01H). Additionally, the sum of an OS-only event and a USR-only event may not exactly equal an event counting both OS and USR. Intel has not observed any other software-visible impact
Workaround	None identified.
Status	For the steppings affected, see the Summary Table of Changes.

KBL064	Executing a 256 Bit AVX Instruction May Cause Unpredictable Behavior
Problem	Under complex micro-architectural conditions, executing a 256 AVX bit instruction may result in unpredictable system behavior.
Implication	When this erratum occurs, the system may behave unpredictably.
Workaround	It is possible for the BIOS to contain a workaround for this erratum.
Status	For the steppings affected, see the Summary Table of Changes.

KBL065	System May Hang During Display Power Cycles
Problem	When the display is turned on after being shutoff to save power or when the display is exiting PSR (Panel Self Refresh) mode, the system may hang.
Implication	When this erratum occurs the system may hang.
Workaround	It is possible for the BIOS to contain a workaround for this erratum.
Status	For the steppings affected, see the Summary Table of Changes.

KBL066	Certain Non-Canonical IA32_BNDCFGS Values Will Not Cause VM-Entry Failures
Problem	If the VM-entry controls Load IA32_BNDCFGS field (bit 16) is 1, VM-entry should fail when the value of the guest IA32_BNDCFGS field in the VMCS is not canonical (that is, when bits 63:47 are not identical). Due to this erratum, VM-entry does not fail if bits 63:48 are identical but differ from bit 47. In this case, VM-entry loads the IA32_BNDCFGS MSR with a value in which bits 63:48 are identical to the value of bit 47 in the VMCS field.
Implication	If the value of the guest IA32_BNDCFGS field in the VMCS is not canonical, VM-entry may load the IA32_BNDCFGS MSR with a value different from that of the VMCS field.
Workaround	None identified.
Status	For the steppings affected, see the Summary Table of Changes.



KBL067	PEBS Eventing IP Field May Be Incorrect Under Certain Conditions
Problem	The EventingIP field in the PEBS (Processor Event-Based Sampling) record reports the address of the instruction that triggered the PEBS event. Under certain complex microarchitectural conditions, the EventingIP field may be incorrect.
Implication	When this erratum occurs, performance monitoring software may not attribute the PEBS events to the correct instruction.
Workaround	None identified.
Status	For the steppings affected, see the Summary Table of Changes.

KBL068	HWP's Guaranteed_Performance Updated Only on Configurable TDP Changes
Problem	According to HWP (Hardware P-states) specification, the Guaranteed_Performance field (bits[15:8]) in the IA32_HWP_CAPABILITIES MSR (771H) should be updated as a result of changes in the configuration of TDP, RAPL (Running Average Power Limit), and other platform tuning options that may have dynamic effects on the actual guaranteed performance support level. Due to this erratum, the processor will update the Guaranteed_Performance field only as a result of configurable TDP dynamic changes.
Implication	Software may read a stale value of the Guaranteed _Performance field.
Workaround	None identified.
Status	For the steppings affected, see the Summary Table of Changes.
KBL069	RF May be Incorrectly Set in The EFLAGS That is Saved on a Fault in PEBS or BTS
Problem	After a fault due to a failed PEBS (Processor Event Based Sampling) or BTS (Branch Trace Store) address translation, the RF (resume flag) may be incorrectly set in the EFLAGS image that is saved.
Implication	When this erratum occurs, a code breakpoint on the instruction following the return from handling the fault will not be detected. This erratum only happens when the user does not prevent faults on PEBS or BTS.
Workaround	Software should always prevent faults on PEBS or BTS.
Status	For the steppings affected, see the Summary Table of Changes.

KBL070	Intel® PT ToPA PMI Does Not Freeze Performance Monitoring Counters
Problem	Due to this erratum, if IA32_DEBUGCTL.FREEZE_PERFMON_ON_PMI (MSR 1D9H, bit 12) is set to 1 when Intel PT (Processor Trace) triggers a ToPA (Table of Physical Addresses) PMI (PerfMon Interrupt), performance monitoring counters are not frozen as expected.
Implication	Performance monitoring counters will continue to count for events that occur during PMI handler execution.
Workaround	PMI handler software can programmatically stop performance monitoring counters upon entry.
Status	For the steppings affected, see the Summary Table of Changes.



KBL071	HWP's Maximum_Performance Value is Reset to 0xFF
Problem	According to HWP (Hardware P-states) specification, the reset value of the Maximum_Performance field (bits [15:8]) in IA32_HWP_REQUEST MSR (774h) should be set to the value of IA32_HWP_CAPABILITIES MSR (771H) Highest_Performance field (bits[7:0]) after reset. Due to this erratum, the reset value of Maximum_Performance is always set to 0xFF.
Implication	Software may see an unexpected value in Maximum Performance field. Hardware clipping will prevent invalid performance states.
Workaround	None identified.
Status	For the steppings affected, see the Summary Table of Changes.

KBL072	HWP's Guaranteed_Performance and Relevant Status/Interrupt May be Updated More Than Once Per Second
Problem	According to HWP (Hardware P-states) specification, the Guaranteed_Performance field (bits[15:8]) in the IA32_HWP_CAPABILITIES MSR (771H) and the Guaranteed_Performance_Change (bit 0) bit in IA32_HWP_STATUS MSR (777H) should not be changed more than once per second nor should the thermal interrupt associated with the change to these fields be signaled more than once per second. Due to this erratum, the processor may change these fields and generate the associated interrupt more than once per second
Implication	HWP interrupt rate due to Guaranteed_Performance field change can be higher than specified
Workaround	Clearing the Guaranteed_Performance_Change status bit no more than once per second will ensure that interrupts are not generated at too fast a rate
Status	For the steppings affected, see the Summary Table of Changes.

KBL073	Some Memory Performance Monitoring Events May Produce Incorrect Results When Filtering on Either OS or USR Modes
	The memory at-retirement performance monitoring events (listed below) may produce incorrect results when a performance counter is configured in OS-only or USR-only modes (bits 17 or 16 in IA32_PERFEVTSELx MSR). Counters with both OS and USR bits set are not affected by this erratum.
	The list of affected memory at-retirement events is as follows:
	MEM_INST_RETIRED.STLB_MISS_LOADS event D0H, umask 11H
	MEM_INST_RETIRED.STLB_MISS_STORES event D0H, umask 12H
	MEM_INST_RETIRED.LOCK_LOADS event D0H, umask 21H
Problem	MEM_INST_RETIRED.SPLIT_LOADS event D0H, umask 41H
	MEM_INST_RETIRED.SPLIT_STORES event D0H, umask 42H
	MEM_LOAD_RETIRED.L2_HIT event D1H, umask 02H
	MEM_LOAD_RETIRED.L3_HIT event D1H, umask 04H
	MEM_LOAD_RETIRED.L4_HIT event D1H, umask 80H
	MEM_LOAD_RETIRED.L1_MISS event D1H, umask 08H
	MEM_LOAD_RETIRED.L2_MISS event D1H, umask 10H
	MEM_LOAD_RETIRED.L3_MISS event D1H, umask 20H
	MEM_LOAD_RETIRED.FB_HIT event D1H, umask 40H



	MEM_LOAD_L3_HIT_RETIRED.XSNP_MISS event D2H, umask 01H MEM_LOAD_L3_HIT_RETIRED.XSNP_HIT event D2H, umask 02H MEM_LOAD_L3_HIT_RETIRED.XSNP_HITM event D2H, umask 04H MEM_LOAD_L3_HIT_RETIRED.XSNP_NONE event D2H, umask 08H
Implication	The listed performance monitoring events may produce incorrect results including PEBS records generated at an incorrect point
Workaround	None identified
Status	For the steppings affected, see the Summary Table of Changes.

KBL074	HWP May Generate Thermal Interrupt While Not Enabled
Problem	Due to this erratum, the conditions for HWP (Hardware P-states) to generate a thermal interrupt on a logical processor may generate thermal interrupts on both logical processors of that core.
Implication	If two logical processors of a core have different configurations of HWP (e.g. only enabled on one), an unexpected thermal interrupt may occur on one logical processor due to the HWP settings of the other logical processor.
Workaround	Software should configure HWP consistently on all logical processors of a core.
Status	For the steppings affected, see the Summary Table of Changes.

KBL075	Camera Device Does Not Issue an MSI When INTx is Enabled
Problem	When both MSI (Message Signaled Interrupts) and legacy INTx are enabled by the camera device, INTx is asserted rather than issuing the MSI, in violation of the PCI Local Bus Specification.
Implication	Due to this erratum, camera device interrupts can be lost leading to device failure.
Workaround	The camera device must disable legacy INTx by setting bit 10 of PCICMD (Bus 0; Device 5; Function 0; Offset 04H) before MSI is enabled
Status	For the steppings affected, see the Summary Table of Changes.

KBL076	An x87 Store Instruction Which Pends #PE May Lead to Unexpected Behavior When EPT A/D is Enabled.
Problem	An x87 store instruction which causes a #PE (Precision Exception) to be pended and updates an EPT (Extended Page Tables) A/D bit may lead to unexpected behavior.
Implication	The VMM may experience unexpected x87 fault or a machine check exception with the value of 0x150 in IA32_MC0_STATUS.MCACOD (bits [15:0] in MSR 401H)
Workaround	It is possible for the BIOS to contain a workaround for this erratum
Status	For the steppings affected, see the Summary Table of Changes.

KBL077	Use of VMASKMOV to Store When Using EPT May Fail
Problem	Use of VMASKMOV instructions to store data that splits over two pages, when the instruction resides on the first page may cause a hang if EPT (Extended Page Tables) is in use, and the store to the second page requires setting the A/D bits in the EPT entry.



Implication	Due to this erratum, the CPU may hang on the execution of VMASKMOV
Workaround	It is possible for the BIOS to contain a workaround for this erratum.
Status	For the steppings affected, see the Summary Table of Changes.

KBL078	PECI May Not be Functional After Package C10 Resume
Problem	When resuming from Package C10, PECI may fail to function properly.
Implication	When this erratum occurs, the PECI does not respond to any command.
Workaround	It is possible for the BIOS to contain a workaround for this erratum.
Status	For the steppings affected, see the Summary Table of Changes.

KBL079	Attempts to Retrain a PCIe* Link May be Ignored
Problem	A PCIe link should retrain when Retrain Link (bit 5) in the Link Control register (Bus 0; Device 1; Functions 0,1,2; Offset 0xB0) is set. Due to this erratum, if the link is in the L1 state, it may ignore the retrain request
Implication	The PCIe link may not behave as expected.
Workaround	It is possible for the BIOS to contain a workaround for this erratum.
Status	For the steppings affected, see the Summary Table of Changes.

KBL080	PCIe* Expansion ROM Base Address Register May be Incorrect
Problem	After PCIe 8.0 GT/s Link Equalization on a root port (Bus 0; Device 1; Function 0, 1, 2) has completed, the Expansion ROM Base Address Register (Offset 38H) may be incorrect.
Implication	Software that uses this BAR may behave unexpectedly. Intel has not observed this erratum with any commercially available software.
Workaround	None identified
Status	For the steppings affected, see the Summary Table of Changes.

KBL081	PCIe* Port Does Not Support DLL Link Activity Reporting
Problem	The PCIe Base specification requires DLL (Data Link Layer) Link Activity Reporting when 8 GT/s link speed is supported. Due to this erratum, link activity reporting is not supported
Implication	Due to this erratum, PCIe port does not support DLL Link Activity Reporting when 8 GT/s is supported.
Workaround	None identified
Status	For the steppings affected, see the Summary Table of Changes.



KBL082	BNDLDX And BNDSTX May Not Signal #GP on Non-Canonical Bound Directory Access
Problem	BNDLDX and BNDSTX instructions access the bound's directory and table to load or store bounds. These accesses should signal #GP (general protection exception) when the address is not canonical (i.e. bits 48 to 63 are not the sign extension of bit 47). Due to this erratum, #GP may not be generated by the processor when a non-canonical address is used by BNDLDX or BNDSTX for their bound directory memory access.
Implication	Intel has not observed this erratum with any commercially available software.
Workaround	Software should use canonical addresses for bound directory accesses.
Status	For the steppings affected, see the Summary Table of Changes.

SKL0083	RING_PERF_LIMIT_REASONS May be Incorrect
Problem	Under certain conditions, RING_PERF_LIMIT_REASONS (MSR 6B1H) may incorrectly assert the OTHER status bit (bit 8) as well as the OTHER log bit (bit 24).
Implication	When this erratum occurs, software using this register will incorrectly report clipping because of the OTHER reason.
Workaround	It is possible for the BIOS to contain a workaround for this erratum.
Status	For the steppings affected, see the Summary Table of Changes.

KBL084	Processor May Exceed VCCCore ICCMAX During Multi-core Turbo
Problem	Due to this erratum, the maximum ring frequency limit is incorrectly configured to be 100MHz higher than intended.
Implication	VCCCore ICCMAX may be temporarily exceeded when all the cores are executing at a Turbo frequency.
Workaround	It is possible for the BIOS to contain a workaround for this erratum.
Status	For the steppings affected, see the Summary Table of Changes.

KBL085	Performance Monitoring Load Latency Events May Be Inaccurate For Gather Instructions
Problem	The performance monitoring events MEM_TRANS_RETIRED.LOAD_LATENCY_* (Event CDH; UMask 01H; any latency) count load instructions whose latency exceed a predefined threshold, where the loads are randomly selected using the load latency facility (an extension of PEBS). However due to this erratum, these events may count incorrectly for VGATHER*/VPGATHER* instructions.
Implication	The Load Latency Performance Monitoring events may be Inaccurate for Gather instructions.
Workaround	None identified
Status	For the steppings affected, see the Summary Table of Changes.



KBL086	EDRAM Corrected Error Events May Not be Properly Logged After a Warm Reset
Problem	After a warm reset, an EDRAM corrected error may not be logged correctly until the associated machine check register is initialized. This erratum may affect IA32_MC8_STATUS or IA32_MC10_STATUS.
Implication	The EDRAM corrected error information may be lost when this erratum occurs.
Workaround	Data from the affected machine check registers should be read and the registers initialized as soon as practical after a warm reset.
Status	For the steppings affected, see the Summary Table of Changes.

KBL087	Unpredictable System Behavior May Occur When System Agent Enhanced Intel® Speedstep® is Enabled
Problem	Under complex system conditions, SA-GV (System Agent Enhanced Intel® Speedstep®) may result in unpredictable system behavior.
Implication	When this erratum occurs, the system may behave unpredictably.
Workaround	It is possible for the BIOS to contain a workaround for this erratum.
Status	For the steppings affected, see the Summary Table of Changes.

KBL088	Processor May Hang Under Complex Scenarios
Problem	Under a complex micro-architectural conditions, the processor may hang with an internal timeout error (MCACOD 0400H) logged into IA32_MCi_STATUS.
Implication	This erratum may result in a processor hang.
Workaround	It is possible for the BIOS to contain a workaround for this erratum.
Status	For the steppings affected, see the Summary Table of Changes.

KBL089	Some Bits in MSR_MISC_PWR_MGMT May be Updated on Writing Illegal Values to This MSR
Problem	Attempts to write illegal values to MSR_MISC_PWR_MGMT (MSR 0x1AA) result in #GP (General Protection Fault) and should not change the MSR value. Due to this erratum, some bits in the MSR may be updated on writing an illegal value.
Implication	Certain fields may be updated with allowed values when writing illegal values to MSR_MISC_PWR_MGMT. Such writes will always result in #GP as expected.
Workaround	None identified. Software should not attempt to write illegal values to this MSR.
Status	For the steppings affected, see the Summary Table of Changes.

KBL090	Violations of Intel® Software Guard Extensions (Intel® SGX) Access-Control Requirements Produce #GP Instead of #PF
Problem	Intel® Software Guard Extensions (Intel® SGX) define new access-control requirements on memory accesses. A violation of any of these requirements causes a page fault (#PF) that sets bit 15 (SGX) in the page-fault error code. Due to this erratum, these violations instead cause general-protection exceptions (#GP).



Implication	Software resuming from system sleep states S3 or S4 and relying on receiving a page fault from the above enclave accesses may not operate properly.
Workaround	Software can monitor #GP faults to detect that an enclave has been destroyed and needs to be rebuilt after resuming from S3 or S4
Status	For the steppings affected, see the Summary Table of Changes.

KBL091	IA32_RTIT_CR3_MATCH MSR Bits[11:5] Are Treated As Reserved
Problem	Due to this erratum, bits[11:5] in IA32_RTIT_CR3_MATCH (MSR 572H) are reserved; an MSR write that attempts to set that field to a non-zero value will result in a #GP fault.
Implication	The inability to write the identified bit field does not affect the functioning of Intel® PT (Intel® Processor Trace) operation because, as described in erratum SKL061, the bit field that is the subject of this erratum is not used during Intel PT CR3 filtering.
Workaround	Ensure that bits 11:5 of the value written to IA32_RTIT_CR3_MATCH are zero, including cases where the selected page-directory-pointer-table base address has non-zero bits in this range.
Status	For the steppings affected, see the Summary Table of Changes.

KBL092	APIC Timer Interrupt May Not be Generated at The Correct Time In TSC- Deadline Mode
Problem	After writing to the IA32_TSC_ADJUST MSR (3BH), any subsequent write to the IA32_TSC_DEADLINE MSR (6E0H) may incorrectly process the desired deadline. When this erratum occurs, the resulting timer interrupt may be generated at the incorrect time.
Implication	When the local APIC (Advanced Programmable Interrupt Controller) timer is configured for TSC-Deadline mode, a timer interrupt may be generated much earlier than expected or much later than expected. Intel has not observed this erratum with most commercially available software.
Workaround	It is possible for the BIOS to contain a workaround for this erratum.
Status	For the steppings affected, see the Summary Table of Changes.

KBL093	The Intel PT CR3 Filter is Not Re-evaluated on VM Entry
Problem	On a VMRESUME or VMLAUNCH with both TraceEn[0] and CR3Filter[7] in IA32_RTIT_CTL (MSR 0570H) set to 1 both before the VM Entry and after, the new value of CR3 is not compared with IA32_RTIT_CR3_MATCH (MSR 0572H).
Implication	The Intel PT (Processor Trace) CR3 filtering mechanism may continue to generate packets despite a mismatching CR3 value, or may fail to generate packets despite a matching CR3, as a result of an incorrect value of IA32_RTIT_STATUS.ContextEn[1] (MSR 0571H) that results from the failure to re-evaluate the CR3 match on VM entry.
Workaround	None identified.
Status	For the steppings affected, see the Summary Table of Changes.



KBL094	Display Slowness May be Observed Under Certain Display Commands Scenario
Problem	Back to back access to the VGA register ports (I/O addresses 0x3C2, 0x3CE, 0x3CF) will experience higher than expected latency.
Implication	Due to this erratum, the processor may redraw the slowly when in VGA mode.
Workaround	None identified.
Status	For the steppings affected, see the Summary Table of Changes.

§



## **Specification Changes**

There are no Specification Changes in this Specification Update revision.





## **Specification Clarifications**

There are no specification clarifications in this Specification Update revision.





## **Documentation Changes**

There are no documentation changes in this Specification Update revision.

§